CONTRACT AUDIT

OKLAHOMA HORSE RACING COMMISSION AUDIT REPORT OF GAMING OPERATIONS WILL ROGERS DOWNS AND REMINGTON PARK

March 2014





Oklahoma State Auditor & Inspector Gary A. Jones, CPA, CFE OKLAHOMA HORSE RACING COMMISSION AUDIT REPORT OF GAMING OPERATIONS WILL ROGERS DOWNS AND REMINGTON PARK MARCH 2014

This publication, issued by the Oklahoma State Auditor and Inspector's Office as authorized by 74 O.S. § 212, has not been printed, but is available on the agency's website (<u>www.sai.ok.gov</u>) and in the Oklahoma Department of Libraries Publications Clearinghouse Digital Collection, pursuant to 74 O.S. § 3105.B.



Oklahoma State Auditor & Inspector

2300 N. Lincoln Blvd. • State Capitol, Room 100 • Oklahoma City, OK 73105 • Phone: 405.521.3495 • Fax: 405.521.3426

April 15, 2014

TO THE MEMBERS OF THE OKLAHOMA HORSE RACING COMMISSION

Transmitted herewith is the Audit Report of Gaming Operations for Will Rogers Downs and Remington Park for the month of March 2014. The report is the result of our monitoring and data accumulation in accordance with the State Auditor and Inspector's contract with the Oklahoma Horse Racing Commission (OHRC) and Title 3A of the Oklahoma Statutes for Gaming.

The goal of the State Auditor and Inspector is to promote accountability and fiscal integrity in state and local government. Maintaining our independence as we provide this service to the taxpayers of Oklahoma is of utmost importance.

We wish to take this opportunity to express our appreciation for the assistance and cooperation extended to our Office during our engagement.

Sincerely,

Sany aft

GARY A. JONES, CPA, CFE OKLAHOMA STATE AUDITOR & INSPECTOR

TABLE OF CONTENTS

PAGE

STATE AUDITOR AND INSPECTOR LETTER	4
TOTAL GAMING REVENUE	5
COMPARISON OF PRIOR MONTH AND PRIOR YEAR MONTH	6
YEAR TO DATE GAMING TOTALS	7
WILL ROGERS DOWNS REVENUE	8
REMINGTON PARK REVENUE	9
Prior Twelve Month Graph	. 10



Oklahoma State Auditor & Inspector

2300 N. Lincoln Blvd. • State Capitol, Room 100 • Oklahoma City, OK 73105 • Phone: 405.521.3495 • Fax: 405.521.3426

TO THE MEMBERS OF THE OKLAHOMA HORSE RACING COMMISSION

We performed an audit in accordance with the OHRC Gaming Contract and Title 3A of the Oklahoma Statutes for Gaming. The information presented in this report is derived from gaming data obtained from the gaming vendors and licensees located at Will Rogers Downs and Remington Park for the month of March 2014.

Because our procedures do not constitute an audit conducted in accordance with generally accepted auditing standards, we do not express such an opinion on the information. This report relates only to this information and does not extend to any financial statements of the racetracks or racinos.

In planning and performing these procedures, we considered the internal control structure of the gaming departments; however, our procedures were substantially less in scope than the procedures we would have applied if we had been engaged to express an opinion on the internal controls. Accordingly, we do not express an opinion on their internal control structure.

Sincerely,

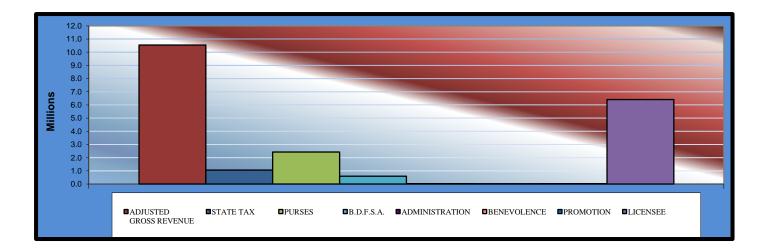
Sany aft

GARY A. JONES, CPA, CFE OKLAHOMA STATE AUDITOR & INSPECTOR

April 15, 2014

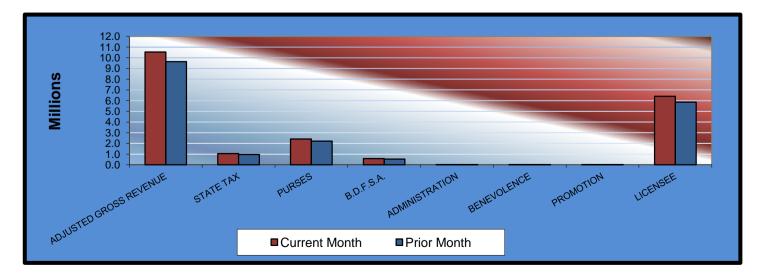
Gaming at Oklahoma Horse Racing Tracks Will Rogers Downs and Remington Park Total Gaming Revenue March 2014

Gaming Days This Month	<u>TOTAL</u> 62	WILL ROGERS <u>DOWNS</u> 31	REMINGTON <u>PARK</u> 31
Adjusted Gross Revenue	<u>\$10,543,887.36</u>	<u>\$1,558,426.44</u>	<u>\$8,985,460.92</u>
State Tax			
Higher Education Trust Fund	126,526.65	18,701.12	107,825.53
Education Reform	927,862.09	137,141.53	790,720.56
Purse Fund			
Purses			
Thoroughbred	1,214,038.71	169,478.88	1,044,559.83
Quarterhorse	1,071,003.92	155,160.82	915,843.10
Paint & Appaloosa	136,522.08	17,240.09	119,281.99
Breeding Development Fund			
Special Account			
Thoroughbred	290,018.18	20,454.35	269,563.83
Quarterhorse	282,647.26	15,779.07	266,868.19
Paint & Appaloosa	13,883.60	1,753.23	12,130.37
Administration	45 400 00	1 0 4 9 0 9	10 170 10
Thoroughbred Quarterhorse	15,426.22 13,883.60	1,948.03	13,478.19 12,130.37
Paint & Appaloosa	1,542.62	1,753.23 194.80	1,347.82
Benevolence	1,042.02	194.00	1,047.02
Thoroughbred	7,713.13	974.03	6,739.10
Quarterhorse	6,941.81	876.61	6,065.20
Paint & Appaloosa	771.31	97.40	673.91
Promotions	-		
Thoroughbred	15,426.22	1,948.03	13,478.19
Quarterhorse	13,883.60	1,753.23	12,130.37
Paint & Appaloosa	1,542.62	194.80	1,347.82
Licensee	\$6,404,253.74	\$1,012,977.19	\$5,391,276.55



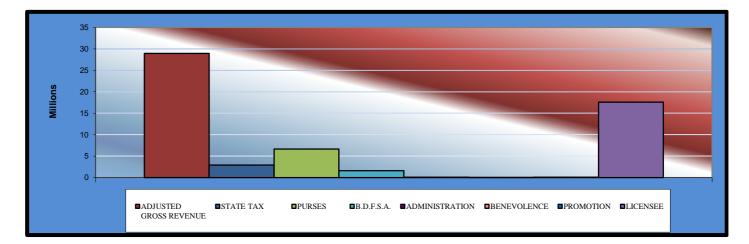
Gaming at Oklahoma Horse Racing Tracks Will Rogers and Remington Park Comparison of Prior Month and Prior Year Month March 2014

Gaming Days	<u>TOTAL</u> 62	PRIOR MONTH 56	% <u>CHANGE</u> 10.71%	PRIOR <u>YEAR</u> 62	% <u>CHANGE</u> 0.00%
Adjusted Gross Revenue	\$10,543,887.36	\$9,640,090.17	9.38%	\$10,850,085.30	-2.82%
State Tax					
Higher Education Trust Fund	126,526.65	115,681.08	9.38%	130,201.02	-2.82%
Education Reform	927,862.09	848,327.93	9.38%	954,807.50	-2.82%
Purse Fund					
<u>Purses</u>					
Thoroughbred	1,214,038.71	1,109,247.01	9.45%	1,273,496.54	-4.67%
Quarterhorse	1,071,003.92	978,970.95	9.40%	1,101,310.31	-2.75%
Paint & Appaloosa	136,522.08	124,605.22	9.56%	139,741.34	-2.30%
Breeding Development Fund					
Special Account					
Thoroughbred	290,018.18	263,522.38	10.05%	266,026.70	9.02%
Quarterhorse	282,647.26	256,521.50	10.18%	284,260.60	-0.57%
Paint & Appaloosa	13,883.60	12,671.72	9.56%	14,210.99	-2.30%
Administration					
Thoroughbred	15,426.22	14,079.69	9.56%	15,789.98	-2.30%
Quarterhorse	13,883.60	12,671.72	9.56%	14,210.99	-2.30%
Paint & Appaloosa	1,542.62	1,407.96	9.56%	1,579.00	-2.30%
<u>Benevolence</u>					
Thoroughbred	7,713.13	7,039.86	9.56%	7,894.99	-2.30%
Quarterhorse	6,941.81	6,335.86	9.56%	7,105.48	-2.30%
Paint & Appaloosa	771.31	703.98	9.56%	789.49	-2.30%
Promotions					
Thoroughbred	15,426.22	14,079.69	9.56%	15,789.98	-2.30%
Quarterhorse	13,883.60	12,671.72	9.56%	14,210.99	-2.30%
Paint & Appaloosa	1,542.62	1,407.96	9.56%	1,579.00	-2.30%
Licensee	\$6,404,253.74	\$5,860,143.94	9.28%	\$6,607,080.40	-3.07%



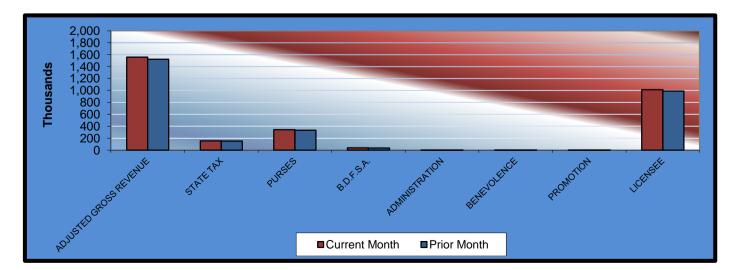
Gaming at Oklahoma Horse Racing Tracks Will Rogers Downs and Remington Park Year to Date Gaming Totals March 2014

Gaming Days This Year	<u>TOTAL</u> 180	WILL ROGERS DOWNS 90	REMINGTON PARK 90
Adjusted Gross Revenue	<u>\$28,965,608.20</u>	<u>\$4,276,972.05</u>	<u>\$24,688,636.15</u>
State Tax Higher Education Trust Fund	347,587.30	51,323.67	296,263.63
Education Reform	2,548,973.52	376,373.54	2,172,599.98
Purse Fund Purses			
Thoroughbred	3,335,174.66	465,120.71	2,870,053.95
Quarterhorse	2,942,215.26	425,826.02	2,516,389.24
Paint & Appaloosa	375,055.65	47,314.01	327,741.64
Breeding Development Fund			
Special Account	700 704 05	50 405 00	740.050.00
Thoroughbred	796,794.35	56,135.26	740,659.09
Quarterhorse	776,556.83	43,304.34	733,252.49
Paint & Appaloosa Administration	38,141.25	4,811.59	33,329.66
Thoroughbred	42,379.17	5,346.22	37,032.95
Quarterhorse	38,141.25	4,811.59	33,329.66
Paint & Appaloosa	4,237.90	534.61	3,703.29
Benevolence	4,207.00	004.01	0,700.20
Thoroughbred	21,189.62	2,673.14	18,516.48
Quarterhorse	19,070.64	2,405.79	16,664.85
Paint & Appaloosa	2,118.96	267.31	1,851.65
Promotions	,		,
Thoroughbred	42,379.17	5,346.22	37,032.95
Quarterhorse	38,141.25	4,811.59	33,329.66
Paint & Appaloosa	4,237.90	534.61	3,703.29
Licensee	\$17,593,213.52	\$2,780,031.83	\$14,813,181.69



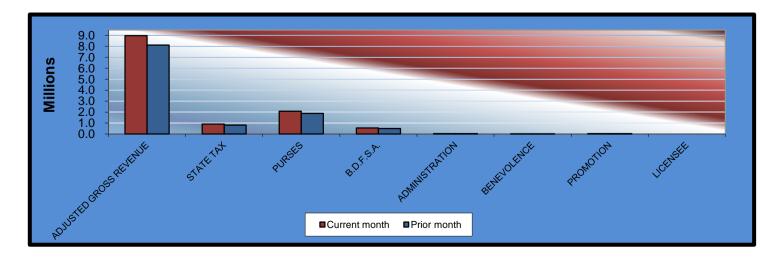
Gaming at Oklahoma Horse Racing Tracks Will Rogers Downs and Remington Park Will Rogers Downs Revenue March 2014

Will Rogers Downs	CURRENT MONTH	PRIOR MONTH	% CHANGE	March <u>2013</u>	% CHANGE
Gaming Days	31	28	10.71%	31	0.00%
Adjusted Gross Revenue	\$1,558,426.44	\$1,521,796.85	2.41%	\$1,940,584.34	-19.69%
State Tax					
Higher Education Trust Fund	18,701.12	18,261.56	2.41%	23,287.01	-19.69%
Education Reform	137,141.53	133,918.12	2.41%	170,771.42	-19.69%
Purse Fund					
Purses					
Thoroughbred	169,478.88	165,495.41	2.41%	211,038.55	-19.69%
Quarterhorse	155,160.82	151,513.90	2.41%	193,209.42	-19.69%
Paint & Appaloosa	17,240.09	16,834.88	2.41%	21,467.71	-19.69%
Breeding Development Fund					
Special Account					
Thoroughbred	20,454.35	19,973.58	2.41%	25,470.17	-19.69%
Quarterhorse	15,779.07	15,408.19	2.41%	19,648.42	-19.69%
Paint & Appaloosa	1,753.23	1,712.02	2.41%	2,183.16	-19.69%
Administration					
Thoroughbred	1,948.03	1,902.25	2.41%	2,425.73	-19.69%
Quarterhorse	1,753.23	1,712.02	2.41%	2,183.16	-19.69%
Paint & Appaloosa	194.80	190.22	2.41%	242.57	-19.69%
<u>Benevolence</u>					
Thoroughbred	974.03	951.14	2.41%	1,212.87	-19.69%
Quarterhorse	876.61	856.01	2.41%	1,091.58	-19.69%
Paint & Appaloosa	97.40	95.11	2.41%	121.29	-19.70%
Promotions					
Thoroughbred	1,948.03	1,902.25	2.41%	2,425.73	-19.69%
Quarterhorse	1,753.23	1,712.02	2.41%	2,183.16	-19.69%
Paint & Appaloosa	194.80	190.22	2.41%	242.57	-19.69%
Licensee	\$1,012,977.19	\$989,167.95	2.41%	\$1,261,379.82	-19.69%

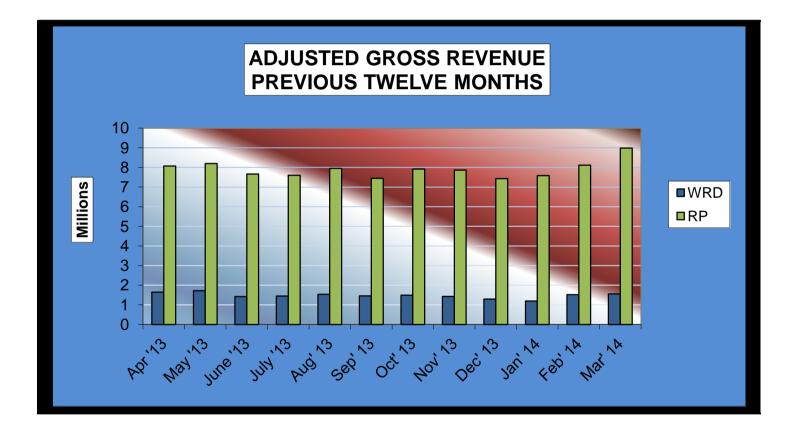


Gaming at Oklahoma Horse Racing Tracks Will Rogers Downs and Remington Park Remington Park Revenue March 2014

<u>Remington Park</u> Gaming Days	CURRENT MONTH 31	PRIOR MONTH 28	% <u>CHANGE</u> 10.71%	March <u>2013</u> 31	% <u>CHANGE</u> 0.00%
Adjusted Gross Revenue	\$8,985,460.92	\$8,118,293.32	10.68%	\$8,909,500.96	0.85%
State Tax					
Higher Education Trust Fund	107,825.53	97,419.52	10.68%	106,914.01	0.85%
Education Reform	790,720.56	714,409.81	10.68%	784,036.08	0.85%
Purse Fund					
Purses					
Thoroughbred	1,044,559.83	943,751.60	10.68%	1,062,457.99	-1.68%
Quarterhorse	915,843.10	827,457.05	10.68%	908,100.89	0.85%
Paint & Appaloosa	119,281.99	107,770.34	10.68%	118,273.63	0.85%
Breeding Development Fund					
Special Account					
Thoroughbred	269,563.83	243,548.80	10.68%	240,556.53	12.06%
Quarterhorse	266,868.19	241,113.31	10.68%	264,612.18	0.85%
Paint & Appaloosa	12,130.37	10,959.70	10.68%	12,027.83	0.85%
Administration					
Thoroughbred	13,478.19	12,177.44	10.68%	13,364.25	0.85%
Quarterhorse	12,130.37	10,959.70	10.68%	12,027.83	0.85%
Paint & Appaloosa	1,347.82	1,217.74	10.68%	1,336.43	0.85%
Benevolence					
Thoroughbred	6,739.10	6,088.72	10.68%	6,682.12	0.85%
Quarterhorse	6,065.20	5,479.85	10.68%	6,013.90	0.85%
Paint & Appaloosa	673.91	608.87	10.68%	668.20	0.85%
Promotions					
Thoroughbred	13,478.19	12,177.44	10.68%	13,364.25	0.85%
Quarterhorse	12,130.37	10,959.70	10.68%	12,027.83	0.85%
Paint & Appaloosa	1,347.82	1,217.74	10.68%	1,336.43	0.85%
Licensee	\$5,391,276.55	\$4,870,975.99	10.68%	\$5,345,700.58	0.85%



Gaming at Oklahoma Horse Racing Tracks Will Rogers and Remington Park Prior Twelve Month Graph March 2014





OFFICE OF THE STATE AUDITOR & INSPECTOR 2300 N. LINCOLN BOULEVARD, ROOM 100 OKLAHOMA CITY, OK 73105-4896

WWW.SAI.OK.GOV